

## ATOSA USA, INC.

Toll Free: 855-855-0399 Email: info@atosausa.com www.atosa.com | www.atosausa.com California, Colorado, Florida, Georgia, Illinois, New Jersey, Ohio, Texas, Washington

#### **MODELS:**

MWF9007 / MWF9010GR / MWF9016GR

# Solid Top Chest Freezers

### **Standard Features**

- Atosa solid top freezers are uniquely designed to store ice cream and all types of frozen merchandise and seasonal specialties
- 3" insulation foam wall secure cold effect using environmentally friendly refrigeration system
- Maintains -10°F to 1°F, ideal for both ice cream and frozen food
- Exterior white pre-coated steel cabinet is durable and permanent
- Interior white pre-coated aluminum is NSF sanitation approved and is durable and easy to clean
- Standard door locks provides security prevents theft (for models above MWF9007)
- Convenient defrost drain for easy cleaning. 1" diameter stem casters
- Standard Epoxy coated white basket to keep smaller items in place



**MWF9007** 



**MWF9010GR** 



**MWF9016GR** 

For the best results of food preservation we recommend setting your freezer between -8°C to 0°C

- 1. Don't forget to leave the unit some room to breathe!
- 2. Please clean the condenser frequently to give the unit more fresh air.













REV. 05/23



# ATOSA USA, INC.

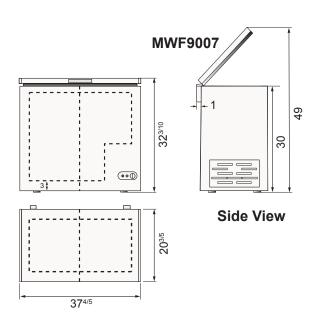
Toll Free: 855-855-0399 Email: info@atosausa.com www.atosa.com | www.atosausa.com

California, Colorado, Florida, Georgia, Illinois, New Jersey, Ohio, Texas, Washington

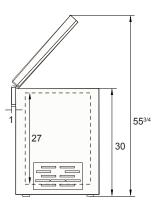
## **SPECIFICATIONS**

Models	Door	Capacity (Cu.Ft.)	Casters (inch)	Watts (W)		Voltage (V/Hz/Ph)	НР	Refrigerant	Interior Dimensions (inch)	Exterior Dimensions (inch)	Net Weight (lbs)	Gross Weight (lbs)
MWF9007	1	7	1	115	1.0	115/60/1	1/8	R600a	$32 \times 14^{3/4} \times 27$	$37^{4/5} \times 20^{3/5} \times 32^{1/2}$	88	95
MWF9010GR	1	9.6	1	173	1.5	115/60/1	1/5	R600a	$34^{1/2} \times 20^{1/2} \times 27$	40 <sup>1/2</sup> ×26 <sup>1/2</sup> ×32 <sup>1/2</sup>	114	127
MWF9016GR	1	15.9	1	300	2.6	115/60/1	1/5	R290	54 <sup>1/2</sup> ×20 <sup>1/2</sup> ×27	60 <sup>3/10</sup> ×26 <sup>1/2</sup> ×32 <sup>1/2</sup>	151	165

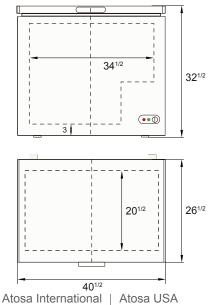
# **PLAN VIEW**



# MWF9010GR / **MWF9016GR Side View**



#### **MWF9010GR**



#### **MWF9016GR**

